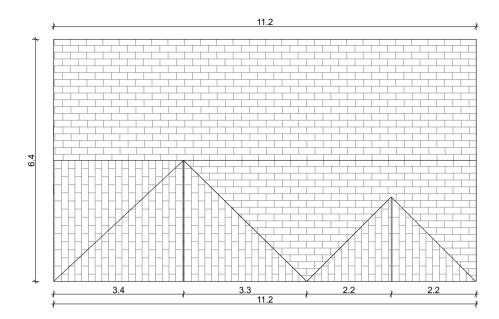
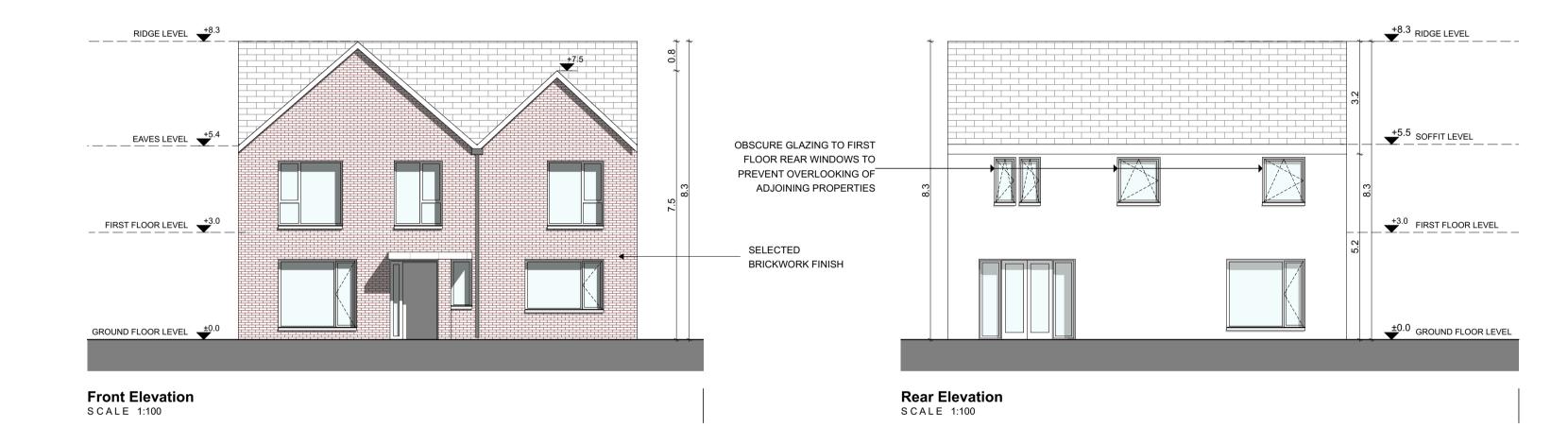


First Floor Plan



Roof Plan SCALE 1:100

Side Elevation SCALE 1:100



RIDGE LEVEL	+8.3	
	32	2.9
EAVES LEVEL	+5.3	-
	88.33	3.0
FIRST FLOOR LEVEL	+3.0	
		2.4
GROUND FLOOR LEVEL	±0.0	
	▼ ¼ ¼ h	* *

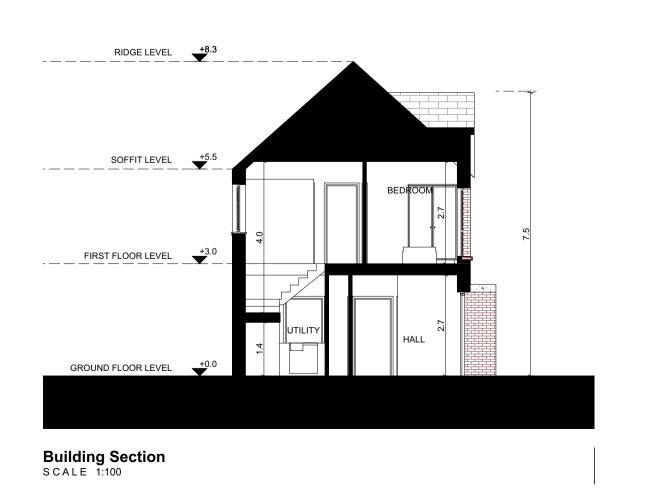
House Type - E1 - Gross Internal Area			
Area Type	Proposed Area	DoHPCLG Area Min.	
Ground Floor	59.6 m <sup>2</sup>		
First Floor	59.6 m <sup>2</sup>		
Grand Total	119.2 m <sup>2</sup>	92.0 m <sup>2</sup>	

House Type - E1 - Space Provision & Room Sizes			
Area Type	Proposed Area	DoHPCLG Area Min.	
Aggregate Bedroom Area	36.8 m <sup>2</sup>	32.0 m <sup>2</sup>	
Aggregate Living Area	43.7 m <sup>2</sup>	34.0 m <sup>2</sup>	
Main Living Area	21.5 m <sup>2</sup>	13.0 m <sup>2</sup>	

House Type - E1 - Storage Provision			
Area Type	Proposed Area	DoHPCLG Area Min.	
Storage	6.3 m <sup>2</sup>	5.0 m <sup>2</sup>	

Refer to Site Plan for:	<ul><li>Finished floor levels to survey datum</li><li>Orientation</li><li>Handing of type for each unit</li></ul>

Unit Number:		



FOR ORIENTATION AND HANDING PLEASE REFER TO SITE PLAN



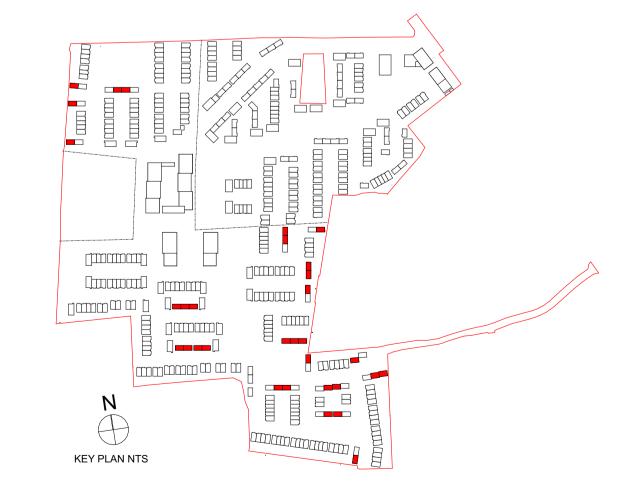
## Notes

Do not scale from this drawing. Use figured dimensions only. All errors and omissions to be reported to the Architect. This drawing is to be read in conjunction with relevant consultant's drawings. All dimensions are in millimetres and all levels are in meters to match Datums unless otherwise noted.

This drawing is for planning purposes only and not for construction.

This drawing or design may not be reproduced without permission.

NOTES ON FINISHES:	
ROOF:	TO BE FINISHED IN SLATE OR CONCRETE ROOF TILES IN SELECTED COLOUR OR SIMILAR APPROVED
WALLS:	SELECTED CLAY BRICKWORK WHERE INDICATED OTHERWISE SELECTED SELF-COLOURED RENDER
JOINERY:	ALL WINDOWS AND DOORS, FRAMES AND LEAFS TO BE ALUMINIUM POWDER COATED TO APPROVED COLOUR OR UPVC OR PAINTED TIMBER TO APPROVED COLOUR. OBSCURE GLAZING WHERE INDICATED TO SENSITIVE WINDOWS.
RAINWATER GOODS:	GUTTERS, DOWNPIPES AND FIXINGS TO BE uPVC OR ALUMINIUM POWDER COATED TO SELECTED COLOUR TO MATCH ROOF SLATES.





RIA	I Planning Application	DAVEY -	
DAVEY+SMITH	ARCHITECTS I 13 SEAPOINT BUILDING, 44/45 CLONTARF ROAD, CLONTARF, DUBLIN 3   PH: 01 244763  D2101 - UT20	8 I EMAIL: info@davey-smith.com   WEB: www	Scale: 1:100
Project:	ect: Ashbourne SHD		Job No: D2101   Series: Planning   Date: 31/08/2022
Drawing Nam	e: Type E1 - Proposed Floor Plans, Section, Elevati	ons	Status: Planning